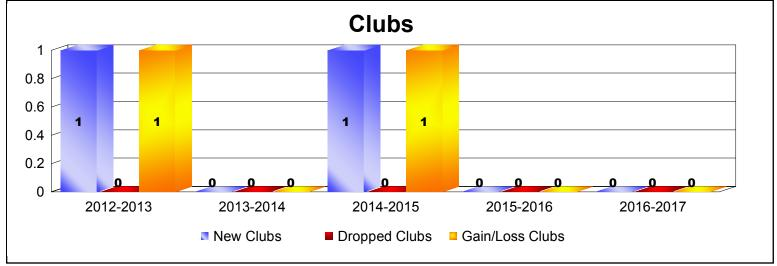
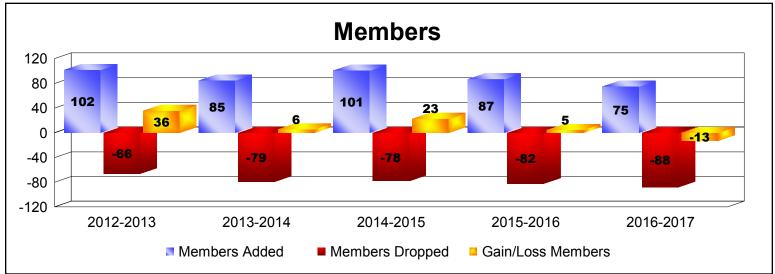
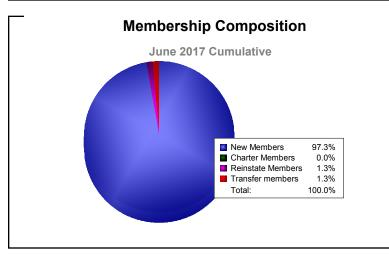
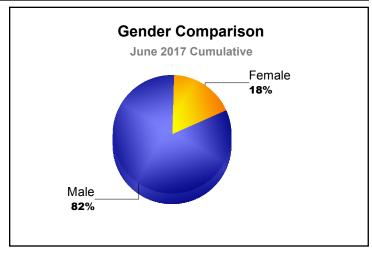
District 1110M As of June 2017 Cumulative

Year	New Clubs	Dropped Clubs	Gain/ Loss Clubs	New Members	Charter Members	Reinstate Members	Transfer Members	Total Member Added	Total Members Dropped	Gain/ Loss Members
2012-2013	1	0	1	75	20	0	7	102	-66	36
2013-2014	0	0	0	82	0	0	3	85	-79	6
2014-2015	1	0	1	75	20	2	4	101	-78	23
2015-2016	0	0	0	82	0	1	4	87	-82	5
2016-2017	0	0	0	73	0	1	1	75	-88	-13
Average	0	0	0	77	8	1	4	90	-79	11









MBR0065 Page 1 of 1 7/21/2017 12:49:46PM